

7091C





Ergonomic control station engineered for maximum operator comfort and ease of operation

Dynamic Load Diagram

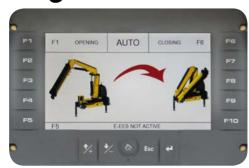


Crane lifting capacity always under control in all stabilizer positions.

After the truck has been stabilized, the operator selects the load weight to be lifted. The display shows the permitted crane outreach based on the truck stability and load selected.

- Improved efficiency
- Easy to use
- Optimised safety

Magic Touch

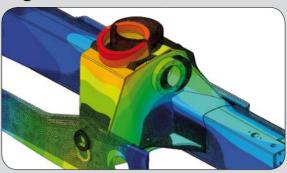


Crane Automatic folding/unfolding.

This system allows the operator to unfold the crane to a working position and fold the crane from any position to transport position by pressing a single button on the radio transmitter or display.

- Easy to start and close
- Save time
- Increased productivity and safety

High-tech development



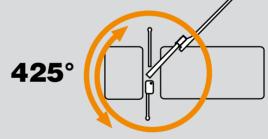
 Structures optimised for strength, weight and speed

Top Protection



- High value retention
- Top reliability

Slewing Angle



- Easy to start and close
- Save time
- Increased productivity and safety

Functional Aesthetic



Forged double linkages on column and 2nd boom

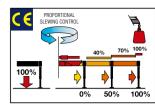


Hex Deck cover on base

Crane control system

F3XL

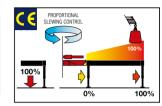




With a 3" TFT display and ergonomic keyboard, the crane operator can select optimum functional parameters. The system controls the stability with 2-step beam outreach monitoring and continuous slewing control.

F4XL+TOP





A 7" color display with integrated keyboard gives the operator a higher level of awareness of the crane operation and allows selection of the best parameters for effective use.

The system detects the exact position of the beams and proportionally calculates the stability.

Wide range Radio selection







Hetronic Not CE

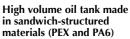
Hetronic CE Basic

Scanreco



Hetronic CE Graphic



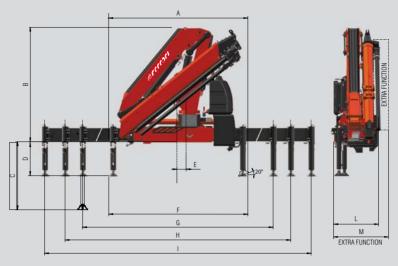




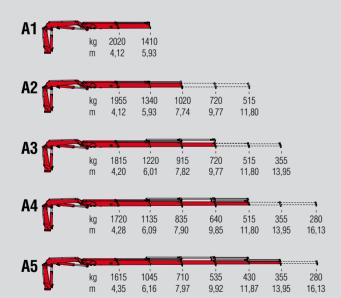
Robust column design and hoses cover

7091C Technical data

	Lifting Moment	Slewing Angle	Working pressure	Oil tank capacity	Max Oil flow	Max lifting height	Standard crane weight
	tm	0	bar	- 1	l/min	m	kg
A 1	8,3	425	315	75	40	9,3	1215
A2	8,0	425	315	75	40	10,9	1305
А3	7,6	425	315	75	40	13,1	1395
A4	7,3	425	315	75	40	15,1	1480
A5	7,0	425	315	75	40	17,3	1555

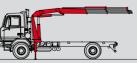


	A1	A2	A3	A4	A5
_					
Α	2290	2290	2290	2290	2290
В	2085	2085	2085	2085	2085
C	1185	1185	1185	1185	1185
D	530/585	530/585	530/585	530/585	530/585
E	160	160	160	160	160
F	2270	2270	2270	2270	2270
G	3290	3290	3290	3290	3290
Н	4790	4790	4790	4790	4790
I	5755	5755	5755	5755	5755
L	800	800	800	800	845
M	845	845	845	845	910



Standard

- Designed in accordance with EN12999
- Design class: HC1-HD4
- Cross controls Flanged valves
- Oil tank
- · Manually extendable stabilizers
- Fixed stabilizer cylinders
- Swivel stabilizer foot
- · Centralized greasing system
- EQS Extension Quick System SDV Smooth Descent Valve
- Red Power
- F3XL Crane control system (CE)



Recommended truck M.T.T. ton 8 - G.V.W. ton 8



One model, many applications



Waste handling



Fence posts, poles and landscaping



Construction



With winch











Quality and environmental certified



F.IIi FERRARI

Via Einstein, 8 42028 Poviglio (RE) Italy Tel. +39 0522/486308 Fax +39 0522/486330 info@flliferrari.it marketing@flliferrari.it www.flliferrari.com

Dealer			

Data, descriptions, and illustrations pertain only and uniquely to models sold at the time of printing of this brochure. After the date of printing, this information is purely indicative and not binding upon Fili Ferrari. Future modifications are solely at the discretion of Fili Ferrari and are always in compliance with applicable and pertinent safety standards. To obtain updated data, descriptions, and illustrations, contact the manufacturer or your reseller. Cranes manufactured and/or marketed by Fili Ferrari.